

CONTENTS

Page

Introduction	3
Current plating	4
What is GBR?	4
Contact resistance	5
Conductivity	5
Intermodulation (IMP)	5
Mechanical characteristics	6
Solderability	6
Environmental characteristics	7
Environmental tests	8
When should a GBR plating be chosen?	9
Which platings are compatible with GBR?	10
More advantages	10
Connectors list	10



GBR

INTRODUCTION



MAIN ADVANTAGES OF GBR

- Low intermodulation level
- Non magnetic

- Excellent solderability
- Competitive price



CURRENT PLATING

Current popular platings have the following shortcomings:



Gold (1.3 µm) over Copper (2.5 µm):

This can't be used for SMT connectors: the required thickness of gold when using a copper underlayer causes the formation of intermetallic compounds (i.e. Gold-Tin compounds) during the soldering process. The resulting joints will be too fragile.

This can't be used for solder pins connectors: gold migrates into the tin/lead wave and causes a pollution of the tin/lead.

Gold (0.2 µm) over Nickel (2 µm):

This can't be used when low intermodulation or low magnetism levels are required, because of the nickel underlayer.

BBR*:


This requires the use of a mildly activated flux.


WHAT IS GBR?

GBR - Golden Bronze Radiall - is a new Radiall plating made of:

- BBR* plating (Cu 55% Sn 30% Zn 15%) 1.8 µm min.
- a barrier preventing migration between gold and BBR
- a strike of Gold 0.1 to 0.2 µm









Therefore the characteristics of the plating remain intact, without intermetallic diffusion. Radiall GBR demonstrates the best compromise between intermodulation and solderability characteristics.

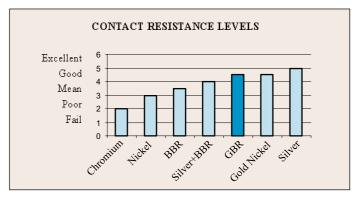
*non magnetic plating, see application guide D1 030 DE





CONTACT RESISTANCE

The level of contact resistance of **GBR** is similar to that of gold plating.



CONDUCTIVITY

In the frequency range of coaxial connectors, the skin effect takes place at about 0.5 µm. Therefore **GBR**'s conductivity is about the same as the conductivity of BBR* plating.

*see application guide for BBR : D1 030 DE

INTERMODULATION (IMP)

RADIALL is an active member of the IEC committee in charge of the definition of an Intermodulation test procedure and of the establishment of a new IEC specification (Working group IEC TC46-WG6 / Passive Intermodulation Measurement).

In conjuction with this activity, RADIALL developed the **GBR** plating in order to meet the new requirements of applications such as base stations to achieve:

LOWER INTERMODULATION PRODUCTS



As **GBR** is non-magnetic (it is made of non ferrous materials) and corrosion resistant, the intermodulation products caused by dissimilar metals, corrosion or discontinuities are greatly reduced. Therefore, intermodulation products generated by **GBR** are **as low as those generated by a silver plating!**



MECHANICAL CHARACTERISTICS

The hardness of the GBR plating (GBR plating onto a brass connector) is about the same as that of a gold alloy.

- External gold plating acts as a lubricant.
- Hard underlayer is wear resistant.

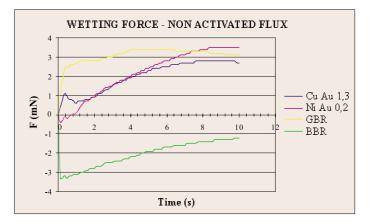
SOLDERABILITY



Environmental requirements restrict the use of activated fluxes. **GBR's** solderability has therefore been tested with a **non activated resin flux** and has proven to be **the most wettable plating.**

Test conditions:

Platings were checked with a wetting balance (solder material Sn Pb 60/40- 235°C - non activated flux - 10 seconds), according to Standard Reference IEC-68-2-20.






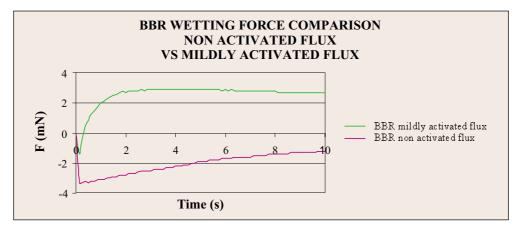
GBR plating offers the **best and most versatile solderability** compared to any other plating available on the market:

- It is wettable with a non activated flux even after a long time of storage. (Note: there is a trend to prohibit midly activated fluxes because they require the use of cleaning agents which are damaging for the environment)
- Its very quick wetting (less than 1s) makes it possible to use shorter cycle times during the soldering process:
 - ⇒ Money savings
 - ⇒ Temperature profile of the soldering process can be adapted to fragile electronic components.
- There is **no dewetting** during a period of up to 10 seconds, which also makes possible the use a *longer temperature profile if required (for example: when there is a larger component on the PCB).*

Remarks on BBR plating :

BBR's wettability is nevertheless very good when used with an appropriate flux (i.e. low activation flux = rosin with less than 0.5% chlorure). For more information on BBR see application guide D1030 DE.



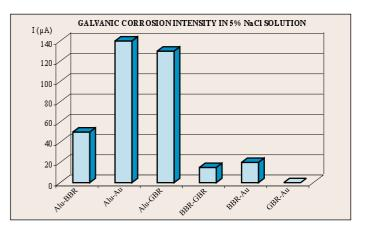


ENVIRONMENTAL CHARACTERISTICS

Corrosion and tarnishing resistance are among the most important environmental features of **GBR**.

GBR connectors can be mated to gold plated and to BBR plated connectors without being subject to galvanic corrosion.

Environmental tests (see hereafter) have proven that the behavior of **GBR** plated connectors is similar to that of Gold plated ones.





ENVIRONMENTAL TESTS

CORROSION RESISTANCE

Salt mist

(as per IEC standard 68-2-11)

GBR passes the test of exposure to salt mist (96 hours / 35°C / 5% NaCl). **GBR** plated connectors exhibit the same appearance as gold plated connectors. The contact resistance meets the standard requirements.

Industrial atmosphere gas test

(as per DIN 41640: SO2=10ppm; H2S=1ppm - 75% RH-t°: 25°C-4 days)

The behavior of **GBR** plated receptacles is similar to the behavior of gold or BBR platings, whereas Nickel and silver don't pass these tests.

Electrical characteristics remain compliant with standard requirements.

MOISTURE TEST



Exposure of **GBR** plated parts to high humidity environment over a 10 day period (as per DIN MIL-STD 202 Method 106) doesn't cause any significant impact on appearance or on the connector outer contact resistance.

HEAT TEST



Appearance was not affected when exposed to an environmental condition of 145°C/100 hours. No problem of plating adhesion occurred.

THERMAL SHOCKS

This test (as per IEC 68.2.14) was performed to determine the resistance of the parts to exposures at high and low temperatures and to the thermal shock.

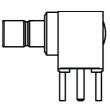
Exposure of **GBR** plated parts to 100 cycles at -65°C/+165°C, with a transfer time < 20s demonstrated fully satisfactory results.

Results showed no problem of adhesion or cracking of the plating.



WHEN SHOULD A GBR PLATING BE CHOSEN?

GBR is particularly well suited for PCB applications:



PCB connectors with solder pins



SMT connectors

		Existing platings		
	Ni 2 Au 0.2	Cu 2.5 Au 1.3	BBR	GBR
Competitive price	+	-	++	+
Intermodulation / non magnetism	-	++	++	++
Solderability with mildly activated flux	++	++	++	+++
Solderability with non activated flux	++	++*	-	+++

* risk of pollution of the tin/lead wave by Gold

- : Bad	++ : Very Good
+ : Good	+++ : Excellent



 If low intermodulation features are required for a PCB connector, BBR or GBR may be selected.
The choice will be dependant on a compromise between price and solderability.

⇒ If a non activated flux has to be used, then GBR provides the best cost/performance ratio.



WHICH PLATINGS ARE COMPATIBLE WITH GBR?

Any Gold plated or BBR plated connectors can be mated to a GBR plated connector.

MORE ADVANTAGES

APPEARANCE

Radiall's **GBR** looks like a gold plating and remains golden through aging, thanks to the barrier preventing migration between gold and BBR.

"GREEN" PLATING

- GBR does not contain any heavy metals such as Cadmium or Chromium.
- Activated fluxes use is restricted in many countries: **GBR**'s high wettability allows soldering with non activated fluxes.

CONNECTORS LIST

<u>AVAILABILITY</u>

Standard **GBR** plated connectors are listed hereafter. Do not hesitate to consult with us to develop any other **GBR** plated connector.

RADIALL ELECTROPLATING FACILITIES

RADIALL plating facilities stand as one of the most advanced in electronic industry.

Implementation of Statistical Process Control (SPC) in manufacturing processes and particularly of follows-up of thickness and deposit alloy composition, leads to a continuous high finish quality.

Moreover, RADIALL plating facilities stick to the legislation relative to waste treatment. The quality of the used water is checked through daily, weekly and quarterly samplings.





Г

Series	Designation	Part number	Packaging
МСХ	Edge card receptacle	R113 423 847	reel 500 pces
	Edge card receptacle	R113 423 847W	unit
	Straight SMT receptacle	R113 424 027	reel 500 pces
	Straight SMT receptacle	R113 424 027W	unit
	Straight pins receptacle	R113 426 007	reel 500 pces
	Straight pins receptacle	R113 426 007W	unit
	Right angle SMT receptacle	R113 664 127	reel 500 pces
	Right angle SMT receptacle	R113 664 127W	unit
	Right angle pins receptacle	R113 665 807	reel 350 pces
	Right angle pins receptacle	R113 665 807W	unit
	Edge card receptacle	R114 423 817	reel 500 pces
	Edge card receptacle	R114 423 817W	unit
	Straight SMT receptacle	R114 424 127	reel 500 pces
	Straight SMT receptacle	R114 424 127W	unit
SMB	Straight pins receptacle	R114 426 007	reel 100 pces
	Straight pins receptacle	R114 426 007W	unit
	Right angle SMT receptacle	R114 664 127	reel 500 pces
	Right angle SMT receptacle	R114 664 127W	unit
	Right angle pins receptacle	R114 665 007	reel 100 pces
	Right angle pins receptacle	R114 665 007W	unit
	SMT Edge card receptacle	R124 423 037	bulk - unit
	Pin Edge card receptacle	R124 423 227	bulk - 100 pces
	Straight pins receptacle	R124 426 127	100 pces
	Straight pins receptacle	R124 426 127W	unit
	Straight SMT receptacle	R124 427 807	reel 100 pces
Commercial SMA	Straight SMT receptacle	R124 427 807W	unit
	Right angle pins receptacle	R124 680 127	100 pces
	Right angle pins receptacle	R124 680 127W	unit
	Right angle SMT receptacle	R124 681 807	reel 100 pces
	Right angle SMT receptacle	R124 681 807W	unit
	Right angle SMT (High retention)	R124 683 857	tube 25 pces
	Straight pins receptacle	R123 426 003	bulk - 100 pces
	Straight pins receptacle	R123 426 003W	unit
	Straight SMT receptacle	R123 427 803	reel - 100 pces
	Straight SMT receptacle	R123 427 803W	unit
0144	Straight SMT receptacle	R123 427 823	reel - 300 pces
QMA	Press mount receptacle	R123 590 027	bulk - 100 pces
	Right angle pins receptacle	R123 680 003	bulk - 100 pces
	Right angle pins receptacle	R123 680 003W	unit
	Right angle SMT receptacle	R123 682 827	reel - 100 pces
	Right angle SMT receptacle	R123 682 827W	unit

For more information, please ask for complete catalog: D1 004 BE.

